

# An Object-oriented Python Implementation of an Intermediate-level Atmospheric Model

Johnny Wei-Bing Lin Physics Department, North Park University, Chicago, III.

### Features

The qtcm package (Lin 2008) is a Python wrapping of the Neelin-Zeng (2000) Quasi-equilibrium Tropical Circulation Model, a primitive equation-based intermediate-level atmospheric model written in Fortran. By using Python as a wrapper, we create an integrated modeling and visualization environment with the following features:

**Interactive model runs as Python objects:** Visualization and analysis is integrated in with model execution.

**Execution control using run lists:** Enables runtime control of subroutine execution order and content.

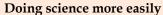
Doing science more easily: In this interactive modeling environment, the traditional sequence of "hypothesis → modeling → visualization and analysis" is made nonlinear and flexible, enabling more science questions to be easily addressed.

# Interactive modeling with qtcm

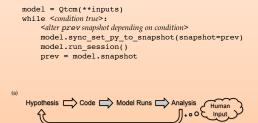
Fig. 1 shows a screenshot of an interactive Python session running an instance of the qtcm tropical atmosphere model (model). During a model run, you have access to all model variables. The visualization isdone interactively at runtime. The screenshot also shows how you can change model variable values with an assignment statement and continue the model run by calling the run\_session method again.

#### **Execution control using run lists**

Because Python is an interpreted language, subroutine execution order and content is not fixed during runtime. qtcm uses "run lists," lists of string names, to describe what subroutines are executed and in what order. Because all regular Python programming constructs (looping, conditionals, operations, etc.) can be used to manipulate the run list at run time, the package provides near total execution control at run time. In contrast, execution order in compiled languages is usually hard-wired in at compile time.



Because the object-oriented Python wrapper provides so much flexibility at run time, qtcm gives the opportunity to automate more of the steps involved when using models to answer science questions (Fig. 2). For instance, a conditional test of a model's solution space, instead of requiring multiple versions of source code, makefiles, and shell scripts, can be coded as a simple while loop, something like this:

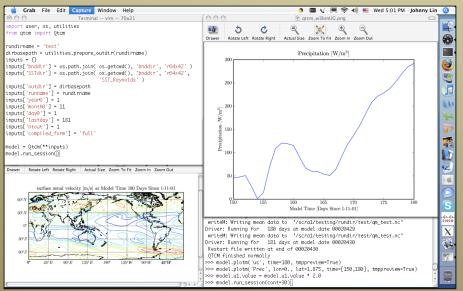


Code - Model Runs - Analysis

Fig. 2. (a) Traditional and (b) revised sequence of using

climate models to address science questions (Lin 2008).

Compute



**Fig. 1.** Screenshot of an interactive integration of a qtcm model instance.

The upper-left window shows the code for initializing the model instance and running 180 days of simulation.

The lower-right window shows the run session. The first two lines in the window called the plotm method to generate the two plots. The third line shows variable substitution for prognostic variable u1 (doubling the existing value), and the fourth line will run the model for another 30 days when executed.

The 180 day model run took a little over a minute of wallclock time on a 1.83 GHz Intel Core Duo with 1 GB 667 MHz DDR2 5DRAM running Mac OS X version 10.4.11. The horizontal grid for the model is 5.625 × 3.75 degrees longitude and latitude.

## For more information

(b)

More

Hypothesis

- Please contact Johnny Lin at: Email: jlin@northpark.edu Personal home: http://www.johnny-lin.com qtcm.home: http://www.johnny-lin.com/py\_pkgs/qtcm
- Paper: http://www.geosci-model-dev-discuss.net/1/315/2008

#### References and acknowledgments

Lin, J. W.-B., 2008: qtcm 0.1.2: A Python implementation of the Neelin-Zeng Quasi-Equilibrium Tropical Circulation Model, Geosci. Model Dev. Discuss, 1, 315–344.

Neelin, J. D. and N. Zeng, 2000: A quasi-equilibrium tropical circulation model-formulation, J. Atmos. Sci., 57(11):1741-1766.

Thanks to David Neelin, Ning Zeng, Matthias Munnich, Alexis Zubrow, Christian Dieterich, Rodrigo Caballero, Michael Tobis, and Ray Pierrehumbert. Thanks to God for allowing the qtcm package to run. Early development of qcm preucorso was carried out at the University of Chicago Clinate Systems Center, funded by the National Science Foundation (NSF) Information Technology Research Program under grant ATM-012028. Any options, findings and conclusions or recommendations expressed in this material are those of the author and do not necessarily reflect the views of the NSF. Parts of this poster were presented at the 2008 Gordon Research Conference on Physics Research and Education.